Dental Board of California INFECTION CONTROL REQUIREMENTS

112th Annual Alumni Meeting March 5, 2011

University of the Pacific Arthur A. Dugoni School of Dentistry

Presented by Eve Cuny, MS

California Dental Board Infection Control Requirements

EVE CUNY, MS
UNIVERSITY OF THE PACIFIC
ARTHUR A. DUGONI SCHOOL OF
DENTISTRY

Infection Control Regulations

- California Dental Board
- Minimum standards for infection control
- Cal/OSHA
- o Bloodborne pathogens rule
- Department of Health Services
- o Medical waste management act

California Dental Board Regulations

- Standard Precautions
- Written protocol
- Instrument processing
- Operatory cleanliness
- Management of injuries
- Copy of the regulation conspicuously posted in each office

Standard Precautions

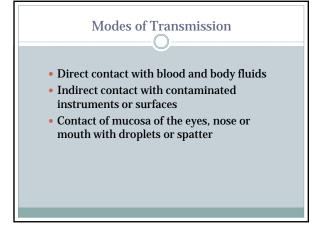
- The same infection control procedure for all patients regardless of health history
- All body fluids with the exception of sweat considered as potentially infectious

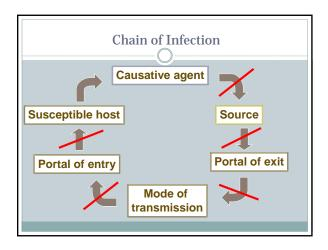


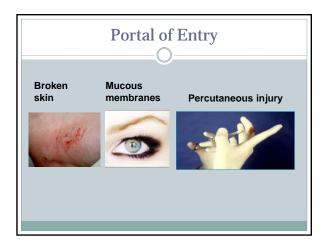
Bloodborne Diseases

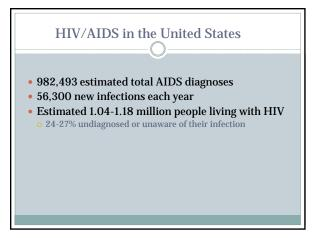
Bloodborne Diseases

- Human Immunodeficiency Virus (HIV)
- Hepatitis B Virus (HBV)
- Hepatitis C Virus (HCV)

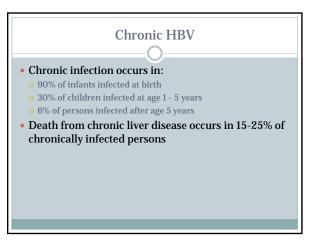


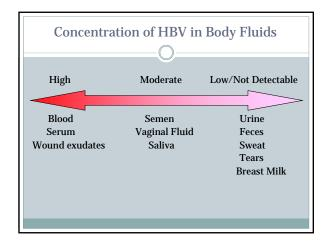






Hepatitis B Virus (HBV) • 46,000 new infections/yr. (down from 260,000 in 1980's) • About 30% of people will have no symptoms • symptoms include jaundice, fatigue, abdominal pain, loss of appetite, nausea and vomiting • 800,000-1.4 million chronically infected individuals • 30% of cases are of unknown origin



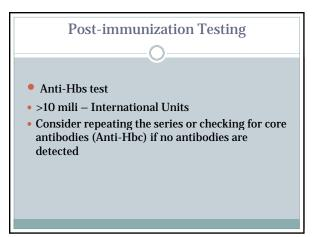


Multiple clusters in various healthcare settings

 Including dentistry

 Most HCW were HbeAg positive
 HCW that were not HbeAg positive had high viral HBV DNA levels
 Transmissions may occur in spite of standard precautions


Vaccination available since 1982 Now a routine childhood vaccination 3 injections over a 6-month period Given in the deltoid muscle Must be offered to all at-risk employees



• CDC does not recommend boosters • Immune memory remains intact

New infections per year 1985-89 242,000
2006 19,000

Deaths from acute liver failure Rare
Persons ever infected (1.6%) 4.1 million
Persons with chronic infection 3.2 million
HCV-related chronic liver disease 60-70%
Deaths from chronic disease/year 8,000-10,000



Infection Control Strategies

- Vaccinations
- Engineering controls
- Standard precautions
- Safer work practices
- Administrative controls

Immunizations

- Hepatitis B
- Measles/Mumps/Rubella
- Varicella
- Diphtheria/Tetanus
- Polio
- Influenza



Personal Protective Attire

- An important element of Standard Precautions
- To protect skin, clothing, mucous membranes from contact with blood and saliva
- Removed prior to leaving the work area
- Provided by the employer in appropriate sizes
- Maintained and laundered by the employer

Masks and Protective Eyewear

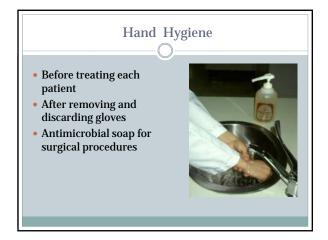
- Mask and eye protection or face shield and mask
- Change masks between patients
- Clean reusable face protection when soiled, disinfect between patients



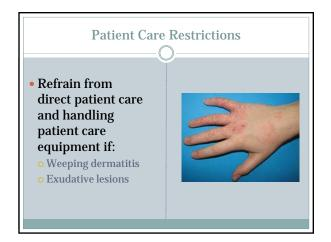
Protective Clothing




- Adequate to protect street clothes or work clothes from contact with oral fluids
- Change if visibly soiled, or as soon as possible
- Remove before leaving patient care or laboratory areas



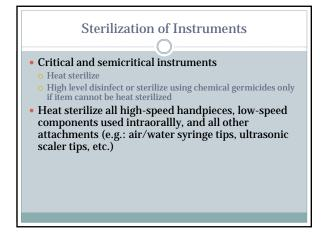


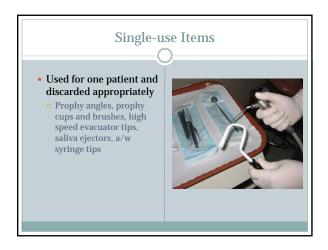


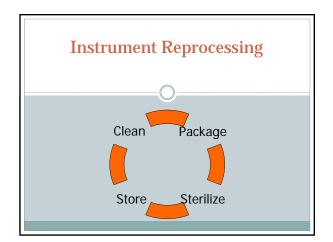




Ca	tegories of	Patient Care	Items
Category	Definition	Reprocessing	Examples
Critical	Penetrate soft tissue or bone	Sterilization	Surgical instruments, periodontal scalers, surgical dental burs
Semicritical	Contact mucous membranes or non-intact skin	Sterilization or high-level disinfection	dental mouth mirrors, amalgam condenser, dental handpieces
Noncritical	Contact intact (unbroken) skin	low- to intermediate-level disinfection	X-ray head/cone, Blood pressure cuff, facebow,








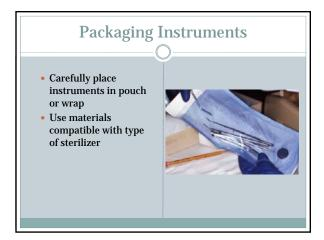




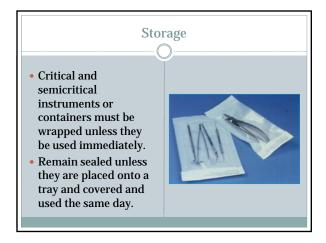




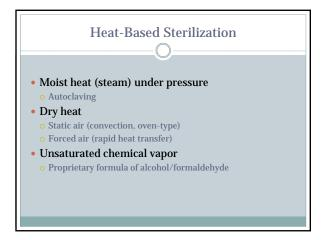




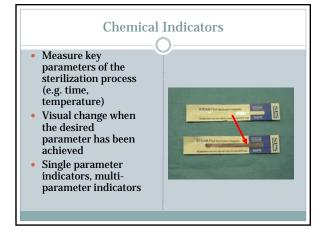


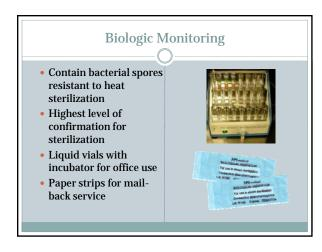





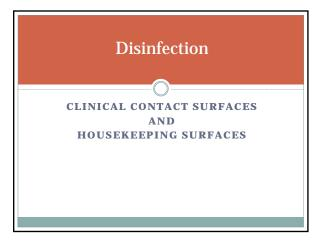




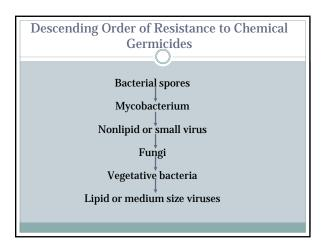


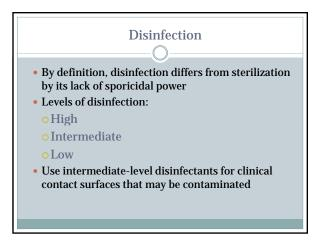


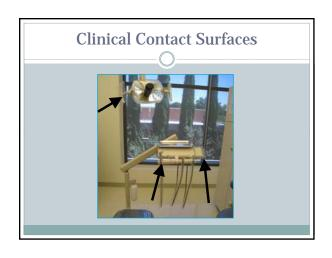




Survivability of Organisms on Surfaces HIV Hours HSV Hours Rhinovirus 14 Hours Staph 5 Days HBV 7 Days TB 6 to 8 months

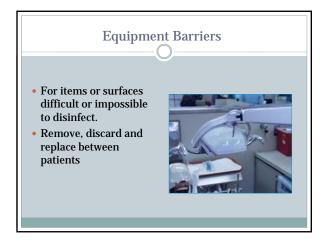






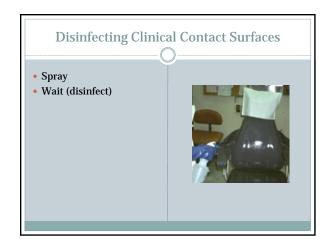









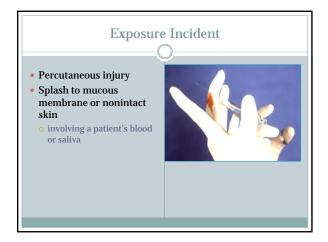








Exposure Incident Management



Post-exposure Management

- Prompt reporting of injuries
- Interview of patient
- · Testing of patient and exposed worker
- Referral for medical counseling
- Written report documenting details of incident, including whether or not a safety device was involved

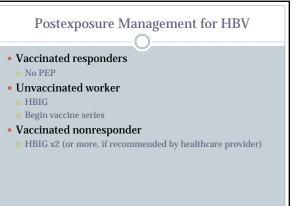
Transmissio	n after Needlestick
<u>Source</u>	Risk
HBV	
HBsAg+ and HBeAg+	22.0%-31.0% clinical hepatitis; 37%-62% serological evidence of HBV infection
HBsAg+ and HBeAg-	1.0%-6.0% clinical hepatitis; 23%-37% serological evidence of HBV infection
HCV	1.8% (0%-7% range)
HIV	0.3% (0.2%-0.5% range)

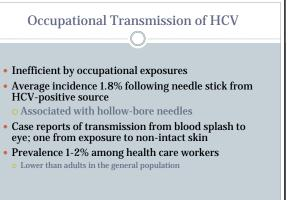
Postexposure Management for HIV

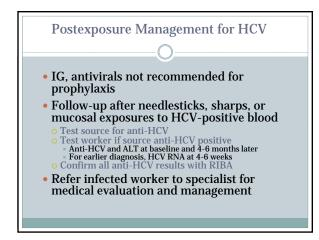
- Collect source patient information
 - Types of medications of patient is HIV-positive
- Testing of exposed worker
- o Baseline, 4-6 weeks, 12 weeks, 6 months
- · Risk assessment by qualified healthcare professional
- Post-exposure prophylaxis, if indicated by assessment

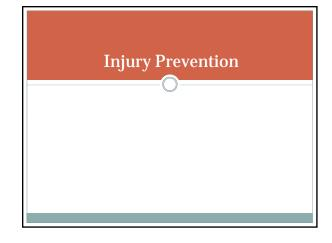
HBV Occupational Risk

- Transmission via accidental exposure to blood or saliva
- Percutaneous injury
- Non-intact skin
- o Mucous membrane
- Dentists 10x more like than general population to show evidence of past infection (pre-vaccine era)
- Decrease in cases among dentist steadily declined since the mid 1980's










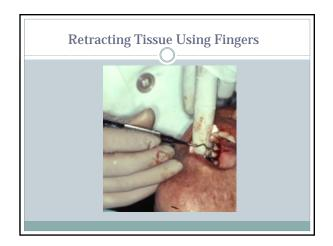






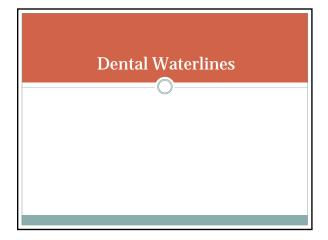














Dental Unit Water Lines

• Flush lines for two minutes at the beginning of the day **before** attaching devices

Flushing Waterlines

After each patient,

- discharge water and air for a minimum of 20-30 seconds from any dental device connected to the dental water system that enters the patient's mouth
- e.g., handpieces, ultrasonic scalers, air/water syringe



Epidemiological Studies

- Abnormal Gram (-) nasal flora in 14 of 30 dentists
- Two studies found high Legionella antibody titers in DHCP compared to controls
- No clinical legionellosis cases reported

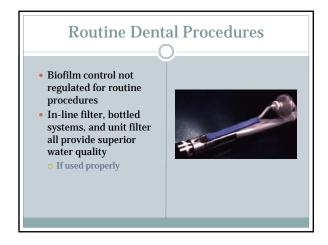
Case Report

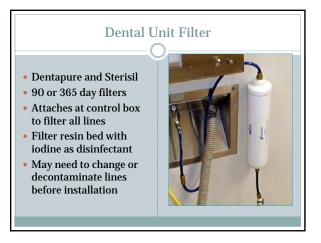
- Pseudomonas wound infections
 - Gingival infections in 2 immunocompromised patients after restorative treatment
 - •P. aeruginosa in DUWL matched to bacteria cultured from wound
 - No infections among 78 healthy patients or among healthy patients in retrospective chart review

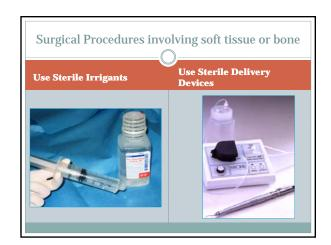
Dental Unit Water Quality

- \bullet Bacteria in water from untreated systems can exceed 10^6 CFU/mL
- Untreated dental units cannot reliably produce safe drinking water

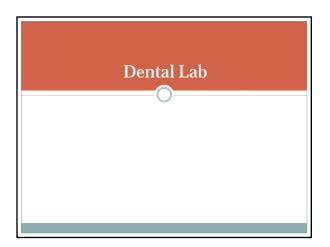
American Dental Association

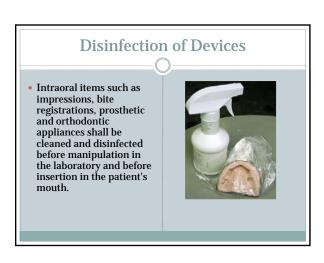


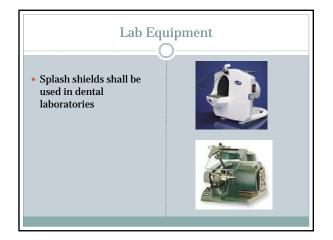


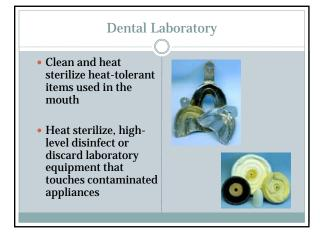


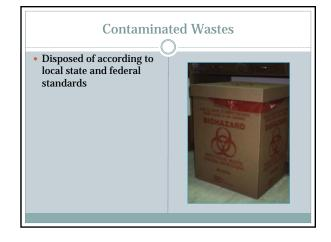




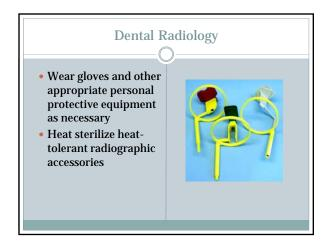


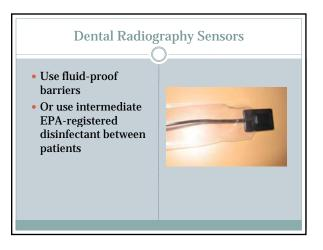




















YOUR SUBSCRIPTION DOLLARS HELP SUPPORT A STUDENT SCHOLARSHIP FUND.

Exp. date		CC Type: Visa □ MasterCard □ AmEx □ #	CC Type: Vis
	Model # or type	ıfacturer	Sterilizer manufacturer
	E-mail	Fax_	Telephone
Zip	State	City_	Address
			Dr.'s name
	_ Contact person		Date of order



UNIVERSITY OF THE ORDERING INFORMATION

ONLINE www.dental.pacific.edu >Dental Professionals >Sterilizer Monitoring Service

EMAIL jgutierrez@pacific.edu